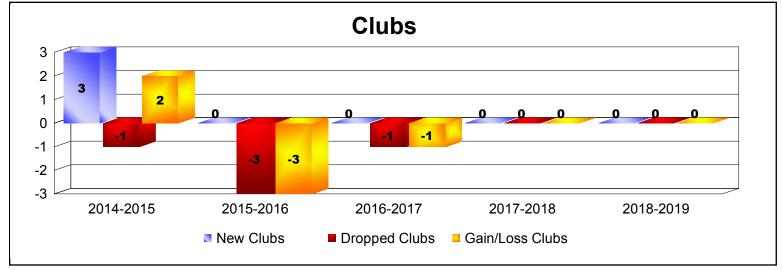
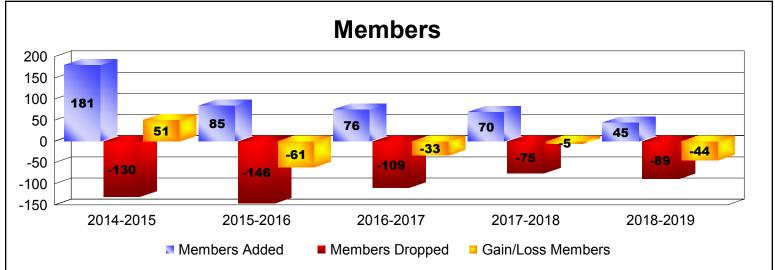
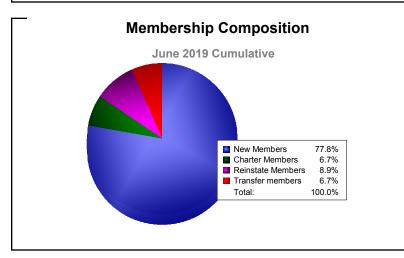
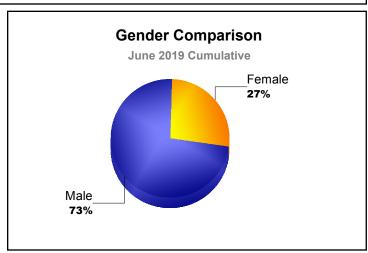
District 5 SW As of June 2019 Cumulative

Year	New Clubs	Dropped Clubs	Gain/ Loss Clubs	New Members	Charter Members	Reinstate Members	Transfer Members	Total Member Added	Total Members Dropped	Gain/ Loss Members
2014-2015	3	-1	2	75	82	4	20	181	-130	51
2015-2016	0	-3	-3	75	0	4	6	85	-146	-61
2016-2017	0	-1	-1	66	3	3	4	76	-109	-33
2017-2018	0	0	0	63	0	6	1	70	-75	-5
2018-2019	0	0	0	35	3	4	3	45	-89	-44
Average	1	-1	0	63	18	4	7	91	-110	-18









MBR0065 Page 1 of 1 10/3/2019 3:11:06PM